CABIN AIR FILTER – INSTALLATION INSTRUCTIONS

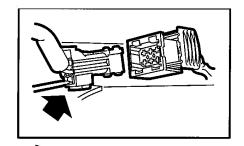
Part No.: **PC5542X** Est. Installation Time: **less than 45 min.**

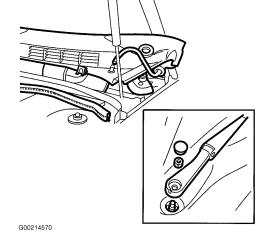
Saab 900 (1994-98), 9-3 (1999-03)

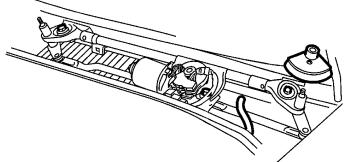
OEM No. 4632493

The cabin air filter is located under the cowl cover panel, on the passenger side.

- 1. Remove the wiper arms. See →
- 2. Remove the cover from the bulkhead partition space. See .
- 3. Remove the water guard.
- 4. Remove the wiper assembly. See .







G00214572

- 5. Remove old filter, clean the housing
- 6. Insert new filter

